

No.512F

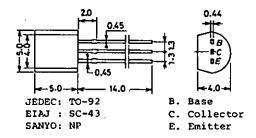
## 2SB698/2SD734

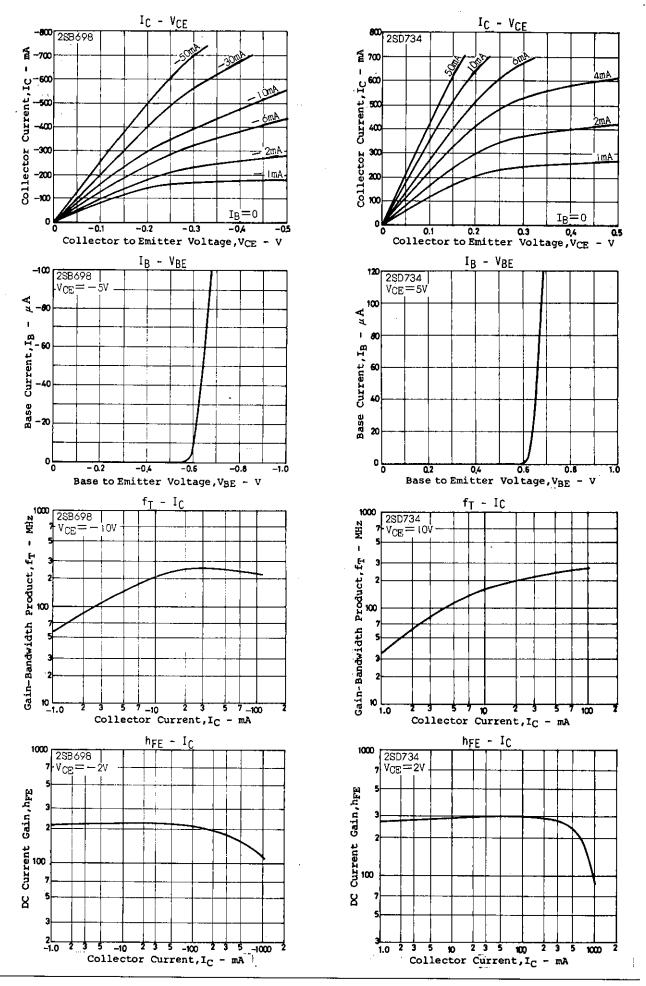
PNP/ NPN Epitaxial Planar Silicon Transistors

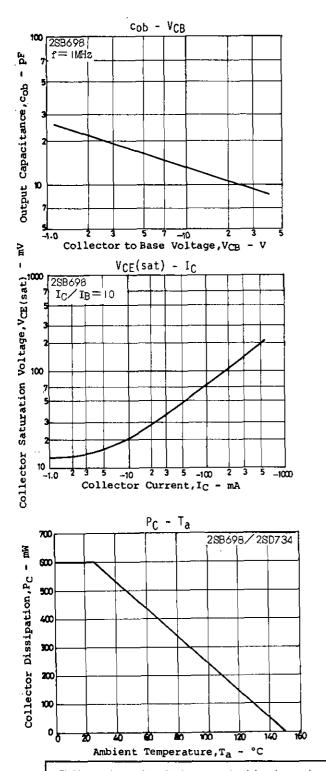
1W AF Output, Electronic Governor, DC-DC Converter Applications

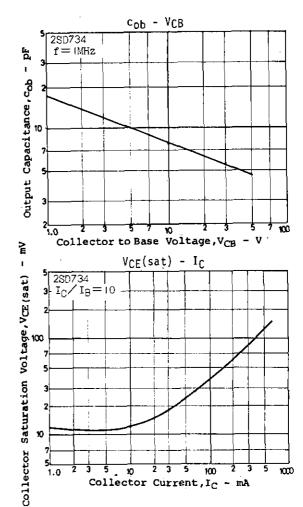
( ): 2SB698 for audio 1W output.					
Absolute Maximum Ratings at Ta=25°C			unit		
Collector to Base Voltage	$v_{CBO}$	(-) 25	V		
Collector to Emitter Voltage	$v_{CEO}$	(-)20	V		
Emitter to Base Voltage	VEBO	(-)5			
Collector Current	$I_{C}$	(-)0.7	A		
Collector Current(Pulse)	I <sub>CP</sub>	(-)1.5	A		
Collector Dissipation	$P_{\mathbb{C}}$	0.6	W		
Junction Temperature	Тj	150	°C		
Storage Temperature	$^{\mathrm{T}}$ stg	-55 to +150	°C		
Electrical Characteristics at Ta=25°C min typ max u					unit
Collector Cutoff Current	ICBO	$V_{CB} = (-)20V, I_{E} = 0$		(-)1.0	$\mu$ A
Emitter Cutoff Current	IEBO	$V_{EB} = (-) 4V, I_{C} = 0$		(-)1.0	$\mu \mathbf{A}$
DC Current Gain		$V_{CE} = (-) 2V, I_{C} = (-) 50mA$	60*	560*	•
		$V_{CE} = (-) 2V, I_{C} = (-) 500mA$			
Gain-Bandwidth Product		$V_{CE} = (-) 10V, I_{C} = (-) 50mA$		250	MHz
Output Capacitance	cop	$V_{CB}=(-)10V, f=1MHz$		(13)	₽₽
C-E Saturation Voltage	V <sub>CE</sub> (sat)	$I_{C}=(-)500$ mA, $I_{B}=(-)50$ mA	4	60,2(-0,45)	¥
B-E Saturation Voltage	VBE(sat)	$I_{C}=(-)500$ mA $I_{B}=(50$ mA)		-)0.9	v
C-B Saturation Voltage		$I_{C} = (-)10\mu A, I_{E} = 0$	(-)25	•	V
C-E Breakdown Voltage		$I_C = (-) 1mA, R_{BE} = \infty$			V
E-B Breakdown Voltage		•	(-)5		v
*:2SB698/2SD734 are classified by 50mA hFE as follows:					
60 D 120 100 E 200 16	50 F 32	20 280 G 560			

Package Dimensions 2003A (unit: mm)









- No products described or contained herein are intended for use in surgical implants, life-support systems, aerospace equipment, nuclear power control systems, vehicles, disaster/crime-prevention equipment and the like, the failure of which may directly or indirectly cause injury, death or property loss.
- Anyone purchasing any products described or contained herein for an above-mentioned use shall:
  - ① Accept full responsibility and indemnify and defend SANYO ELECTRIC CO., LTD., its affiliates, subsidiaries and distributors and all their officers and employees, jointly and severally, against any and all claims and litigation and all damages, cost and expenses associated with such use:
  - ② Not impose any responsibility for any fault or negligence which may be cited in any such claim or litigation on SANYO ELECTRIC CO., LTD., its affiliates, subsidiaries and distributors or any of their officers and employees jointly or severally.
- Information (including circuit diagrams and circuit parameters) herein is for example only; it is not guaranteed for volume production. SANYO believes information herein is accurate and reliable, but no guarantees are made or implied regarding its use or any infringements of intellectual property rights or other rights of third parties.